INVESTIGATION OF LAKE SAROOR NAGAR WITH REFERENCE TO WATER POLLUTION

N. SWARNALATHA and A. NARSING RAO

Department of Botany, Phycology and River Ecology Laboratory, Osmania University, Hyderabad, India.

Phycological and Physico-chemical parameters have been taken into consideration in order to evaluate the degree of water pollution. The pollution of lake is evident with the presence of cyanobacterial blooms and also due to certain diatoms like *Nitzschia palea*, N. *obtusa*, *Gomphonema parvulum* which are indicators of pollution. Though the hydro-chemical parameters pH, chlorides, hardness and total solids have exceeded the permissible tolerance limits which indicates the anthropogenic impact of wastes on the water body.

Keywords : Indice; Bloom; Pollution.

Introduction

The water pollution is caused due to the introduction of physical, chemical and biological impurities in the water body. They will create turbidity, hardness and alkalinity, bad taste and odour problems. Algal blooms are of frequent occurrence in Indian waters. Plants serve as indicators of water quality and their distribution in time and space may be used for detecting the characteristics of water (Whitton, 1979). It is well recognised that species identification would prove valuable in pollution monitoring. The present study was designed to assess the status of water body.

Materials and Methods

The lake 'Saroor Nagar' is situated in Ranga Reddy district of Andhra Pradesh. Surface water samples were collected at monthly intervals for a period of two years. Water samples were analysed for certain physico-chemical and phycological parameters as perstandard methods suggested by Wilcox and Hatcher (1950) and APHA (1985). Multiple Regress Analysis (MRA) has been employed to know the relative importance of various physico-chemical factors on the growth and development of different groups of algae. Quantitative and frequency measurements have been made by the drop method of

istorions for association and the

Pearsall et al. (1946) and Venkateswarlu (1969).

Results and Discussion

The results of seasonal and year wise average values of physico-chemical parameters are given in table - 1. The pH was high with an average value of 8.9 indicating highly alkaline nature of water body. Bicarbonates, chlorides, organic matter, hardness, PO_4 and total solids are high with an average values of 4/3.5, $38^{3}.7$, 9.4, 370.8, 0.89 and 989.9 ppm respectively. Nitrates and Iron are in low concentrations whereas D O. and silicates are in moderate concentrations.

Factors affecting the distribution of algae : Four groups of algae viz. Cyanophyceae, Bacillariophyceas, Chlorophyceae and Euglenophyceae were encountered but euglenoids are very scantily represented (Fig. 1). Multiple Regression Analysis (MRA) reveals that all the physico-chemical factors like temperature, CO3, HCO3, D. O., O.M., T.H., Ca, Mg, PO4, NO3, SiO2 and dissolved solids together explain 85% of variation for the distribution of cyanobacteria. Among them, a total of 6 factors viz., temperature, CO3 total hardness, Mg, SiO₂ and dissolved solids are the minimum factors essential to account for the maximum variation significantly (Fig. 2).

Cyanophyceae was represented by the species of *Microcystis* and *Oscill* atoria blooms during summer seasons. Diatoms are represented by the species of Synedra ulna, S. tabulata, Gomphonema paryulum, G. montanum, Navicula cryptophala, Cyclotella meneghiniana, Rhopalodia gibberula, Nitzschia palea, N. hungarica, N. obtusa etc.

J. Phytol. Res. 4(2), 1991

MRA revealed that all the physicochemical factors are influencing 57%of diatom variance. Among them, except pH, total hardness and calcium, others are less important as is evident from the negligible drop of R² value in Step down Regression Analysis (SRA) which could contribute only 2-3% for the diatom variance (Fig. 3). Diatoms prefer carbon in the form of carbonates which contributed 6% of algale variance.

As compared with volvocales and zygnematales (desmids) chlorococcalian flora of the lake has shown a better representation among the chlorophyceae. This group is represented by the species of Chlorella, Tetraedron, Scenedesmus Selenastrum, Oocystis, Pediastrum, Coelastrum, Crucigenia, Tetraspora etc.

Simple Correlation Analysis (S CA) reveals that pH, CO₃, HCO₃, D.O., total and dissolved solids all are significant individually at both 5% and 1% level. However, MRA also revealed that all the physico-chemical factors together account for 90% of variation in algale number. Among them a total of five factors viz., pH., temperature, could influence the growth to the extent of 58% (Fig. 4). Volvocales are represented by *Phacotus lenticu/aris* and desmids are represented by *Clo, terium* and *Cosmarium*.

In this lake the Ionic composition is in the order of $HCO_3 > Cl > CO_3 > Mg > Ca$.

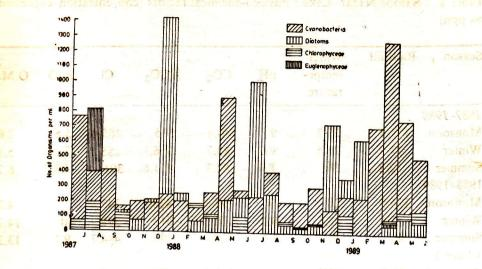


Fig. 1 Total phytopankton in Saroor Nagar lake.

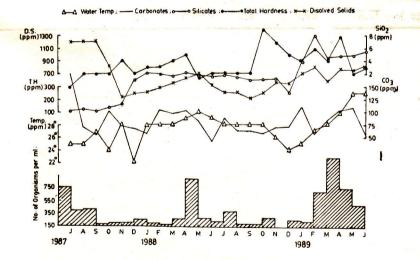


Fig. 2 Affect of various physico-chemical factors on the growth of Cyanobacteria in Saroor Nagar lake.

Table 1 : Saroor Nagar	Lake : Physico-chemical fa	actors (concentration expressed
as ppn)		

erate and i	and the second second	tenarioù (d. l.						
Season	Ranifall	Water tempe- rature	pН	CO3	HCO ₃	Cl	D.0	O.M.
1987-1988							Star 1	
Monsoon	133.4	25.2	9	140.4	535	485.4	58	2.6
Winter	77.3	26.5	9.1	83.7	336.3	255.1	7.3	5.1
Summer	32.2	29	8.9	82.3	451.6	391	5.8	6.2
1988-1989			New				144	
Monsoon	176.5	28	9	69.3	433.7	343.8	7.4	14.7
Winter	3.4	25.5	8.7	78.3	512	369	10	14.7
Summer	45	31	8.6	904	690	454.7	9.1	13.3
I Year)	1997 - 1999 - 1999 1997 - 1997 - 1999 - 1999 - 1999 - 1999 - 1999 - 1999 - 1999 - 1999 - 1999 - 1999 - 1999 - 1999 - 1999 - 1999	eser () - manyer ()						
Average)	80.9	26.9	9	102.1	475.1	377.1	63	4.6
II Year.)			and the			Contract Contract		
Average)	74.8	28.1	8.7	79.3	545.2	388.7	8.8	14.2
Two years	s)					I.		
Average)	77.8	27.5	8.9	90.7	510.1	382.7	7.5	9.4

· in Sardon Magar Lake,

N.

and Oscillatoria are involved in water pollution. This is in accordance with

		a second				in march		- Starten	Januar
T.H.	Ca	Mg	PO ₄	NO ₃	SiO ₂	F.e	T.S.	D.S.	S.S.
dicates	ni dəid	PO1 8	Ca and	₀00₽ [™] a	f = da			ganio còn	
y. In	bod ta	iew lo	OTHIST.	aligontu	9 (N)	r substat	(inscellul)	atio noite	the hiper
ienuti,	ic yloni	ig si ti	ybuis ti	ha prese	1-1-1-1	onsiderab	icon is co	ing participant	es by r
117	36.3	10.9	0.65	0.6	1.5	0.22	784.8	482.2	302.5
352.1	52.6	43.9	0.95	0.21	3	0.07	642.2	459.5	241.7
394.2	55.8	62.1	0.95	0.19	3.1	0.05	906.1	594	312.1
nemun	Burno.		1616 - 800	06,753,40 State	i din	ill only a	of baurli	ive cont	which h
371.7	43.1	64.3	0.58	0.32	3.7	0.25	1575.4	1004.7	570.7
460.8	68.3	70.4	1.1	0.39	5.5	0.06	991.5	669.5	321.8
554.4	79.1	86.7	1.1	0.26	4.2	0.04	1016	737	304.2
In an		tana and	what his	sesco cit		toplankro	the phy	ve basud	in contri
287.7	48.2	40.6	0.85	0.33	2.53	0.11	777.7	511.9	285.4
alderin			dylen				bateluqi	in the st	difu sis
452.3	63.5	73.8	0.92	0.32	4.46	0.11	1194.3	803.7	3>8.9
		indilup	r stal	anadata	3 K	it.A has (HAL ISI	lionite of	CIPPE INCO
370.8	55.4	57.2	0.89	0.33	3.4	0.11	986	657.8	342.1
-oqui	ene me	बिक दुर्धा १	ans m	alza 1988		ital oldara	TOUT OF OUR	bab (90 s	AND STORAGE

The polities principle politicity the polities and the language of water is evident from the language growths of M. acrugeness (bloom). Owninated there of blooms and the presence of Mireschie pelea. No bitset, Synales abat Cycleteles menophatane coupled with the parenty of deemide indicating that the lake is polluted with organic matter chlorides and nuclees. Palmer (1980) termed the above mentiones species as pollution indicators. According to Sawyer (1947). Marocystic are the pollution. At. detagionga

colour of water imported by these bloo-

that the hardages of searcr is temporary.

Organic matter was high in the lake.

Iba mozere represibilitation of university could have been due to the continuous biomas of desances in whet was integonistic for volvocales in present later. This is sho supported been ayrs (1968) The present that has also imported, hower resentate desaids which might he due to be total, solid generate and high ved a similar phenomenon. According to Strom (1954) and Freches (1940)

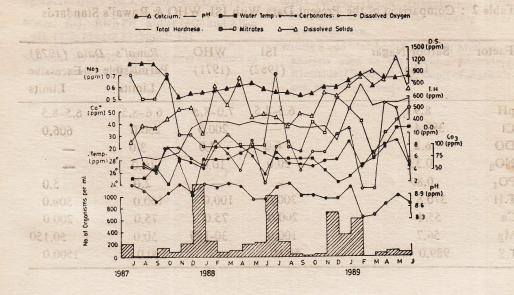
the manuf childrentry (2001) Tanis'i

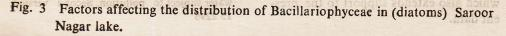
The dominance of HCO₃ indicates that the hardness of water is temporary. Organic matter was high in the lake. Stewart (1963) and Fogg and Nalwejko (1964) have shown that the contribution to the organic content of water through the liberation of extracellular substances by phytoplankton is considerable. In the present investigation, continuous blooms of Cyanobacteria were observed viz. Microcystis aeruginosa and Oscillatoria limosa during summer seasons, which have contributed for the high concentration of organic matter. In the estimate of Wetzel et al., (1972) about 82% of organic matter in a lake is contributed by the phytoplankton. In the lake, though D.O. Ca and Mg are within the stipulated ranges, pH and total hardness are exceeding the tolerance limits of ISI, WHO and Rawal's quality criteria. Further, chlorides are also beyond the permissible limits of WHO and Rawal's data (Table-2). Total solids are also exceeding the tolerance limits and the light green colour of water imparted by these blooms also creates aesthetic pollution.

The polluted nature of water is evident from the luxuriant growths of *M. aeruginosa* (bloom), *Oscillatoria limosa* (bloom) and the presence of *Nitzschia palea*, *N. obtusa*, *Synedra ulna*, *Cyclotella meneghiniana* coupled with the paucity of desmids indicating that the lake is polluted with organic matter, chlorides and hardness. Palmer (1980) termed the above mentioned species as pollution indicators. According to Sawyer (1947), *Microcystis aeruginosa* is the best single indicator of organic pollution. *M. aerugionsa* and Oscillatoria are involved in water pollution. This is in accordance with Prescott (1969).

The present lake is found to be rich in HCO₃, Ca and PO₄ which indicates eutrophic nature of water body. In the present study, it is purely cultural, which is due to anthropogenic activities. Almost universally, the relative enrichment has a direct consequence of cultural advances made by growing human populations but discharging locally as sewage also contributing the net changes in catchment lake equilibria and this is true for the present lake. In addition, somewhat higher concentration of PO4 might be due to modern detergents based on polyhosphates. Inevitably such changes disturb existing individual catchment lake equilibria accelerating the trophic abvance to a greater or lesser extent and bring about anthropogenic eutrophication. According to Patrick (1965) eutrophic waters are characterized by the blooms of Microcvstis. Oscillatoria etc. which are also experienced in the present lake.

The meagre representation of volvocales could have been due to the continuous blooms of Microcystis, which was antagonistic to volvocales in the present lake. This is also supported by Seenayya (1968). The present lake has also supported lower percentage of desmids which might be due to high total solid contents and high pH. Gonzalves and Joshi (1946) have observed a similar phenomenon. According to Strom (1924) and Froehne (1939) acidic waters support rich desmid flora





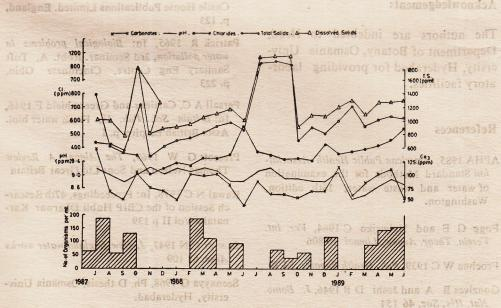


Fig. 4 Effect of various physico-chemical factors on the growth of Chlorophyceae in Saroor Nagar lake.

Factor	Saroor Nagar lake	ISI (1982)	WHO (1971)	Rawal's L Permissible Limits	Data (1978) Excessive Limits
pH	8.9	6.5-8.5	7.0-8.5	6 6-8.5	6.5-8.5
Cl	382.4		200.0	250.0	606,0
DO	6.2	6.0	3.0	3.0	-
NO ₃	0.33	20.0	10.0	10.0	-
PO ₄	0.89	-		2.0	5.0
T.H	370.8	300.0	100.0	150.0	500.0
Ca	55.4	200.0	75.0	75.0	200.0
Mg	56.7	100.0	30-150	50.0	50.150
T.S	989.0	500.0	-	500.0	1500.0

Table 2 : Comparison of the Present Data With ISI, WHO & Rawal's Standards

which also extends support to the present data.

Acknowledgements

The authors are indebted to Head, Department of Botany, Osmania University, Hyderabad for providing laboratory facilities.

References

- APHA 1985, American Public Health Association Standard Methods for the examination of water and waste water, 16th edition, Washington.
- Fogg G E and Nalwejko C 1964, Ver. Int. Verein, Theor. Augew. Limnol. 15 806
- Froehne W C 1939, Pub. Health Reports 54 30
- Gonzlves B A and Joshi D B 1946, J. Bomb. Nat. His, Soc. 46 154
- ISI 1982, Indian Standards Institution Indian standard tolerance limits for inland surface

water subject to pollution, Second version, 15 2296

- Palmer C M 1980, Algae and Water Pollution, Castle House Publications Limited. England, p. 123
- Patrick R 1965, In: Biological problems in water pollution, 3rd Seminar. Robt. A. Tuft Sanitary Eng Centre, Cincinnate Ohio, p. 223
- Persall A C, Cartiner and Greens hield F 1946, In: Britain Sci. Pub. II, Fresh water biol. Asso. British Empire, p. 1
- Prescott G W 1969, The Alage, A Review Thomas Nelson and Sons Ltd Great Britain
- Rawal N C 1978, In: Proceedings, 47th Research Session of the CBIP Hubli Dharwar Karnataka Vol II p 139
- Sawyer C N 1947, J. New England water works Assn. 61 109
- Seenayya G 1968, Ph. D thesis, Osmania University, Hyderabad.

Stewart W D P 1963, Nature 200 1020 Strom K M 1924, Rev. Algol 1 127 Venkataswarlu V 1969, Hydrobiologia 33 117

- Wetzel RG, Rich PH Miller MC and Allen HL 1972, *Idrobio* 29 (Suppl) 185
- Whitton BS 1979, In: Biological indicators of Water quality, (ed). James
- WHO (World Health Organisation) 1971, International standards for drinking water, 3rd ed Geneva
- Wilcox S and Hatcher J T 1950, Methods of analysis used in the rubidox laboratory, Riverside, California US, Deptt of Agriculture, 6th Ed (Revised)